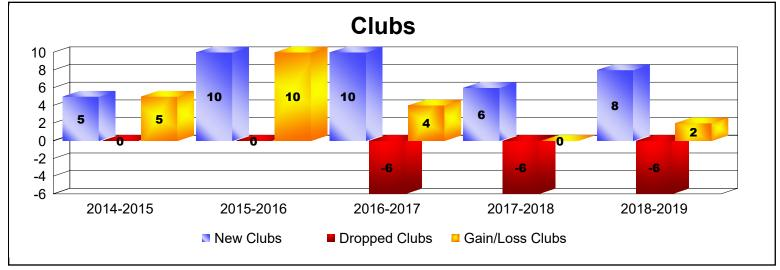
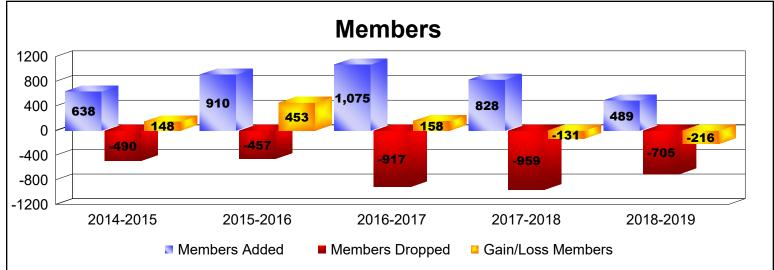
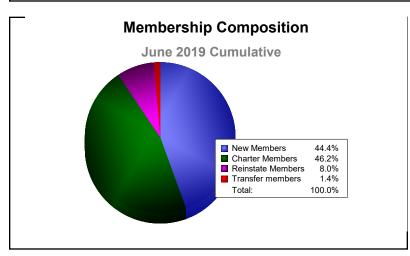
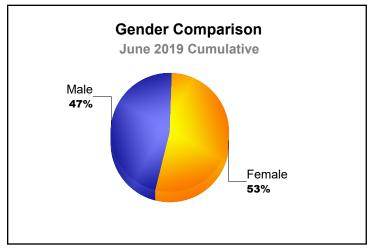
District H 1 As of June 2019 Cumulative

Year	New Clubs	Dropped Clubs	Gain/ Loss Clubs	New Members	Charter Members	Reinstate Members	Transfer Members	Total Member Added	Total Members Dropped	Gain/ Loss Members
2014-2015	5	0	5	393	173	70	2	638	-490	148
2015-2016	10	0	10	525	295	88	2	910	-457	453
2016-2017	10	-6	4	696	279	90	10	1075	-917	158
2017-2018	6	-6	0	547	198	62	21	828	-959	-131
2018-2019	8	-6	2	217	226	39	7	489	-705	-216
Average	8	-4	4	476	234	70	8	788	-706	82









MBR0065 Page 1 of 1 10/23/2019 1:29:18PM